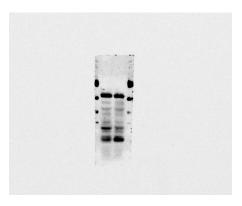


## **OCSTAMP Antibody**

| <b>Product Details</b>   |  |  |
|--------------------------|--|--|
| Size                     | 50ul/ 100ul (500ug/ml)   |  |
| Host/Isotype             | Rabbit / IgG   |  |
| Clonality                | Polyclonal   |  |
| Туре                     | Antibody   |  |
| Conjugate                | Unconjugated   |  |
| Verified Applications    | ELISA, IHC, ICC, WB  |  |
| Species Cross Reactivity | Human, Mouse, Rat  |  |
| Immunogen                | Synthetic peptide taken within amino acid region 150-200 within second intracellular loop of human OC-STAMP protein. |  |
| Form                     | Liquid   |  |
| Purification             | Antigen affinity chromatography  |  |
| Storage buffer           | PBS, pH 7.2, with 40% glycerol   |  |
| Contains                 | 0.02% sodium azide   |  |
| Storage conditions       | Store at 4°C short term. For long term storage, store at -20°C, avoiding freeze/thaw cycles.                         |  |
| Overview                 | differentiation;Promotes osteoclast differentiation and may play a role in the multinucleated osteoclast maturation. |  |
| Subcellular Location     | Membrane   |  |
|                          |  |  |

| Applications | Tested Dilution | Publications |
|--------------|-----------------|--------------|
| Western Blot | 1:1000-1:2000   | -            |
| IHC-P        | 1:100-1:200     | -            |
| ICC/IF       | 1:50-1:100      | -            |
| ELISA        | 1:5000-1:20000  | -            |

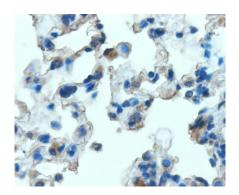
## **Product Images For OCSTAMP Polyclonal Antibody**

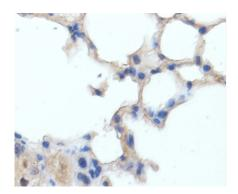


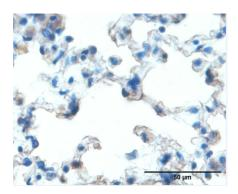
WB of (RA1011) with mouse lung tissue 1:1000 antibody ,MW : 70 kDa



WB of (RA1011) with MHS cell 1:1000 antibody ,MW: 70 kDa







Mouse lung tissue OCSTAMP ,Primary Antibody: OC-STAMP (RA1011)1: 100 dilution in IHC-P Blocking buffer. DAB (Brown) staining and Hematoxylin QS(Blue) counterstain.

For Research Use Only, Not for use in diagnostic procedures. Not for resale without express authorization, Products are warranted to operate or perform substantially in conformance with published Product specifications in effect at the time of sale, as set forth in the Production documentation, specifications and/or accompanying package inserts ("Documentation"). No claim of sultability for use in applications regulated by FDA is made. The warranty provided herein is valid only when used by properly trained individuals. Unless otherwise stated in the Documentation, this warranty is limited to one year from date of shipment when the Product is subjected to normal, proper and intended usage. This warranty does not extend to anyone other than the Buyer. Any model or sample furnished to Buyer is merely illustrative of the general type and quality of goods and does not represent that any Product will conform to such model or sample. NO OTHER WARRANTIES, EXPRESS OR IMPLED, ARE GRANTED INCLUDING WITHOUT LIMITATION, IMPLIED WARRANTIES OF MERCHANTABILITY, FITNESS FOR ANY PARTICULAR PURPOSE, ON NO INTERNISHED TO REPAIR, REPLACE OR REPUND FOR REPORT THE NON-CORPORATION OF SITE OF SECURITY OF REPORT OF REPORT OF SECURITY OF REPORT OF SECURITY OF REPORT OF REPORT OF SECURITY OF SECURITY OF REPORT OF SECURITY OF REPORT OF SECURITY OF SECURI